

Powertec Telecommunications Pty Ltd ABN: 42 082 948 463 PO Box 1034, Ashmore City Queensland, Australia, 4214 sales@powertec.com.au 1300 769 378

Powertec 4G High Gain Omni Antenna, 700 to 2700 MHz

Model Number

VCOL-6927.N2

Order Code

ANT-BH-OM-204

Polarisation

SISO

Design Type

Collinear

RF Category

Cellular



Blackhawk's 4G omnidirectional antennas provide high gain across the full cellular band 700 to 2700 MHz regardless of mounting direction, allowing quick and easy installation with no technical know-how required. This is the ideal omni-directional external antenna for Cel-Fi repeater systems.

Omni antennas are also great for moving plant and machinery. The antenna's 6 dBi gain is considered a sweet spot for maximum performance out to the horizon while still maintaining a wide enough vertical beam to tolerate tilting and pitching as equipment moves over rough ground, or deployed on uneven ground.

The true wideband performance has been achieved through a clever engineering design utilising multi-sized collinear radiators and microwave-grade combiners, demonstrating consistently high gain with exceptional azimuthal stability.

- 5 dBi gain across lower bands 698 to 960 MHz
- 6 dBi gain across mid bands 1695 to 2700 MHz
- Ruggedised construction for Australian conditions
- UV-stable PVC construction
- Stainless steel L-bracket included
- Integrated N Female connector

Antenna Technical Data

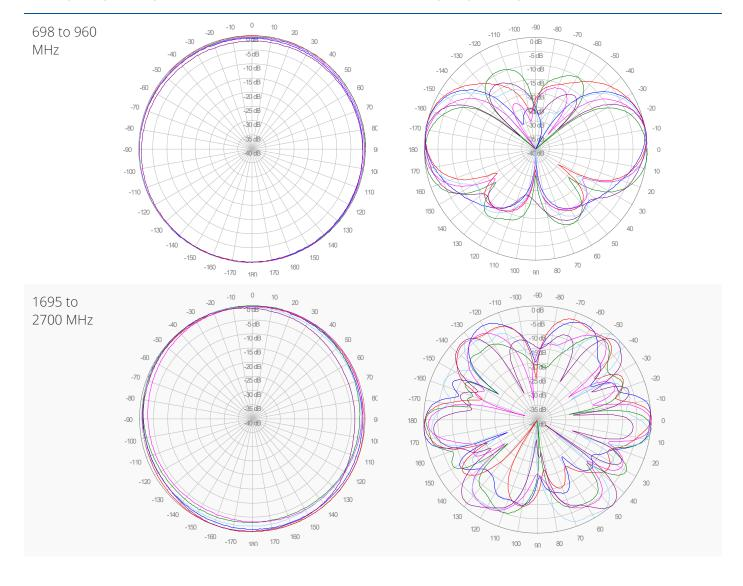
PHYSICAL CHARACTERISTICS


Construction Material	PVC, Stainless Steel	RF Connections	1
Radome Colour	White	Environmental Rating	No Data
Dimensions	680 x 63 mm	Operating Temperature	-40 °C to 65 °C
Weight	1.9 kg	Mounting	Pole mount Ø 25-52 mm


ELECTRICAL SPECIFICATIONS

			
Input Impedance	50 Ω	Input Connector	N
Polarisation	Vertical (V)	Input Connector Gender	Female
Max. Input Power	100 W	Cable Series	None
PIM, 3rd Order	-	Cable Length	None

FREQUENCY RANGE	PEAK GAIN	VSWR	AZ.	EL.	EFFICIENCY	AVG. GAIN	INTER-PORT
698 to 890 MHz	5.0 dBi	< 1.6:1	360°	38°			
890 to 960 MHz	4.5 dBi	< 1.9:1	360°	40°			
1695 to 2200 MHz	6.0 dBi	< 2.0:1	360°	20°			
2200 to 2700 MHz	6.5 dBi	< 2.3:1	360°	15°			







Document Generated on 21/10/2021 2:19 PM

Disclaimer: Although care has been taken to ensure the accuracy, completeness and reliability of the information provided, Powertec assumes no responsibility therefore. The user of the information agrees that the information is subject to change without notice. Powertec assumes no responsibility for the consequences of use of such information, nor for any infringement of third party intellectual property rights which may result from its use. IN NO EVENT SHALL POWERTEC BE LIABLE FOR ANY DIRECT, INDIRECT, SPECIAL, OR INCIDENTAL DAMAGE RESULTING FROM, ARISING OUT OF OR IN CONNECTION WITH THE USE OF THE INFORMATION.

