Directional 2x2MiMo 4G/5G Antenna

WMM2G-6-60





- 2x2 MiMo High Gain Directional Antenna for 4G/5G
- Frequency range 617-960/1710-6000MHz
- Suitable for wall or mast mounting

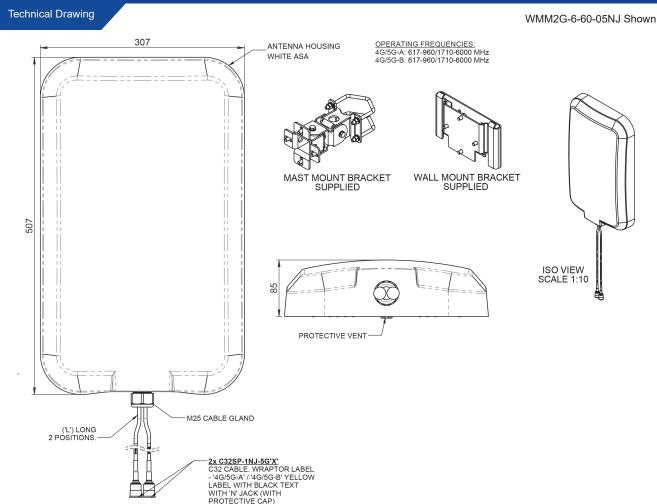
The WMM2G-6-60 is a high gain directional 2x2 MiMo antenna for 4G and 5G networks. It incorporates two wideband element assemblies in a single housing and is designed to support fixed site client devices. It offers 6dBi peak gain for 617- 960MHz and 9dBi peak gain for 1710-6000MHz.

The weather resistant housing is designed for wall or mast mounting with the supplied hardware.

The standard WMM2G-6-60-5SP version has 5m length ultra-low loss CS32 type coaxial cables which eliminates exposed connector joints and simplifies the installation process

The WMM2G-6-60-05NJ version has 50cm length cables, fitted with N type jacks, which is ideal for installations that require a longer cable run, where Panorama's CS240 or CS400 type coaxial cable can be used to minimise the cable insertion loss.

The WMM2G-6-60 is a value added product for network operators and service providers by improving the link resilience to the router, achieving increased data rates for the subscriber, resulting in customer satisfaction and retention.



Directional 2x2MiMo 4G/5G Antenna



WMM2G-6-60

Product Data

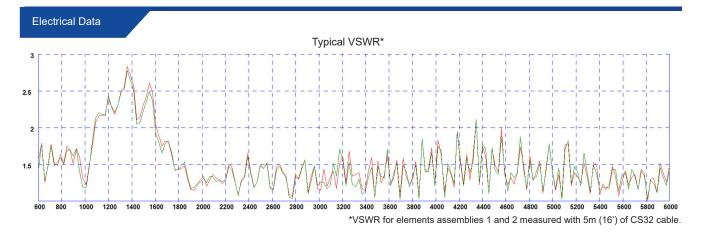
Part No.				
		WMM2G-6-60-05NJ	WMM2G-6-60-5SP	WMM2G-6-60-5NP
Electrical Data				
Frequency range (MHz)		2x 617-960 / 1710-6000		
Operational bands		4G / 5G		
Radiation pattern		Directional		
Nominal polarisation		+/- 45deg / Vertical		
Peak gain (excl cable loss)*	617-960MHz	6dBi		
	1710-6000MHz	9dBi		
Efficiency - excluding cable loss (all bands)		> 60%		
Correlation co-efficient (all bands)		< 0.2		
Max input power (W)		20 Watts		
Mechanical Data				
Dimensions (mm)	Height	507 (19.96")		
	Width	307 (12.01")		
	Depth	85 (3.34")		
Operating temp (°C)		-40° / +80°C (-40° / 176°F)		
Material		ASA		
Colour		White		
IP Rating		IP66		
Radome material certifications		UL94-HB, UL746C-f2		
Weight (g)		5400		
Survival wind speed (m/s)		55		
Typical wind load @ 45 m/s (N)		200		
Mounting Data				
Fixing		Wall Mount / Mast Mount		
Mounting bracket material		Coated steel / Aluminium / Stainless Steel		
Pole diameter (mm)		20-50 / (0.78 - 1.96")		
Cable & Connector Data		WMM2G-6-60-05NJ	WMM2G-6-60-5SP	WMM2G-6-60-5NP
Cable Type		CS32 FRZH (Meet EN6722 / EN45545-2)		
Diameter (mm)		5 (0.2")		
Length (m)		0.5m (19")	5 (16.4')	5 (16.4')
Connector		N Socket (f) x2	SMA(m) x 2	N-Plug (m) x2

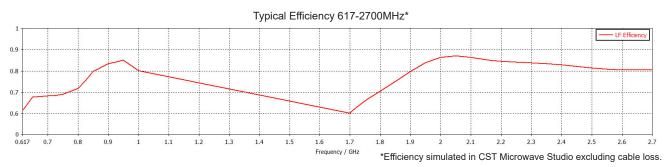
^{*} Peak gain derived from CST Microwave Studio and excludes cable

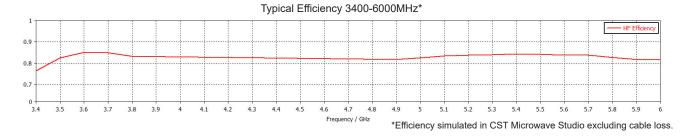
Directional 2x2MiMo 4G/5G Antenna

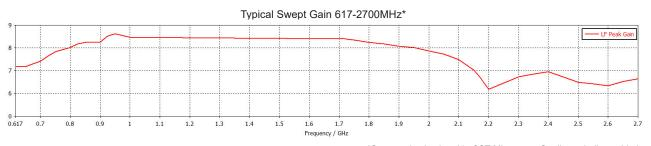
PANORAMA PANTENNAS

WMM2G-6-60

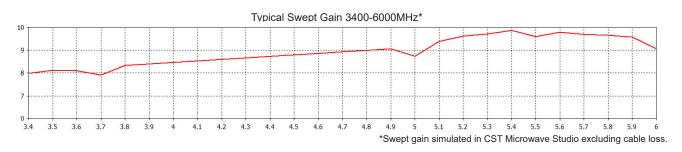








*Swept gain simulated in CST Microwave Studio excluding cable loss.



3D Patterns Typical 3D Pattern 617MHz* Typical 3D Pattern 700MHz* Typical 3D Pattern 800MHz* Typical 3D Pattern 1800MHz* Typical 3D Pattern 900MHz* Typical 3D Pattern 2100MHz* Typical 3D Pattern 2600MHz* Typical 3D Pattern 3600MHz* Typical 3D Pattern 5600MHz*